

Climate chambers



2





Reliable. Precise. 100% AtmoSAFE.

Perfect simulation of reality.
Reproducable, standard compliant, economic.

Each climate chamber creates a climate of temperature and humidity. For Memmert climate chambers, however, that is not enough. Each individual climate chamber is perfectly designed for the high requirements of stability and climate tests, conditioning or ageing. In each individual appliance, there is a homogenous and stable temperature and humidity distribution over the entire chamber. Operation, programming and documentation options feature top-notch convenience. Each individual Memmert climate chamber complies with the strict requirements of DIN 12880:2007-05 and is equipped with a maximum of safety functions. Each individual Memmert climate chamber is 100% AtmoSAFE.

CONSTANT CLIMATE CHAMBERS HPP

PAGE 4 - 8

Stability testing (according to ICH Q1A) in the pharmaceutical industry, long-term storage, growing plants, conditioning and climate testing of plastic material/metal/composite material, storage of electronic components/lacquers/coatings in controlled environment

HUMIDITY CHAMBERS HCP

PAGE 9 - 12

Conditioning and climate testing of plastic material/metal/composite material, stability testings in the pharmaceutical industry, storage of electronic components/lacquers/coatings in controlled environment

CLIMATE CHAMBERS ICHeco

PAGE 13 - 17

Stability testing (according to ICH Q1A) and photostability testing (according to ICH Q1B) in the pharmaceutical industry, long-term storage, conditioning and climate testing of plastic material/metal/composite material, storage of electronic components/lacquers/coatings in controlled environment

CLIMATE CHAMBERS ICH

PAGE 18 - 20

Stability testing (according to ICH Q1A) and photostability testing (according to ICH Q1B) in the pharmaceutical industry, long-term storage, conditioning and climate testing of plastic material/metal/composite material, storage of electronic components/lacquers/coatings in controlled environment

ENVIRONMENTAL TEST CHAMBERS CTC / TTC

PAGE 21 - 25

Accelerated and intermediate tests, alternate stability testing, conditioning and climate-/ temperature testing of plastic material/metal/composite material, storage of electronic components/lacquers/coatings in controlled environment with/without humidity

ADDITIONAL INFORMATION

PAGE 27



Constant climate chamber HPP with TwinDISPLAY
AtmoCONTROL software

Model sizes: 110 / 260 / 410 / 750 / 1060 0 °C to +70 °C (without humidity) +5 °C to +70 °C (with humidity) Humidity 10 to 90 % rh optional with LED light module (sizes 110, 260, 410, 750)

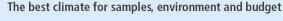
Model sizes: 1400 / 2200 $+15~^{\circ}\text{C}$ to $+60~^{\circ}\text{C}$ (with and without humidity)

Humidity 10 to 80 % rh

CONSTANT CLIMATE CHAMBER HPP They are simply unbeatable in energy efficiency. Furthermore, as constant climate chambers HPP have a very long, almost maintenance free service life, they are perfectly suited for stability tests, storage in controlled environment and conditioning. The high precision temperature control as well as the active humidification and dehumidification were particularly adapted to the ICH guidelines, option Q1A, for stability tests.





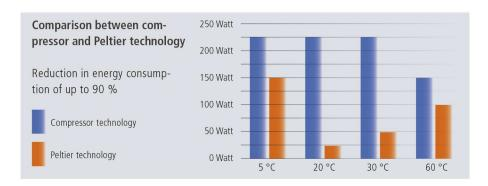


Almost without vibrations and extremely quiet, the specially adapted Peltier technology heats up and cools down seamlessly in one system. In this respect, the innovative constant climate chamber HPP not only contributes to climate protection, but it also achieves an additional decrease in operating costs of up to 90 % compared to compressor technology.



Cost effective climate protection

The main part of stability testing is performed at temperatures between +20 °C and +30 °C - close to the ambient temperature. The impressive cost effectiveness of Peltier technology can be seen here, since only small amounts of energy are required to raise or lower the temperature slightly, in comparison with compressor technology. Due to its environmentally friendly Peltier elements, the HPP has no need for coolants and requires no regular maintenance.



Top level optimisation

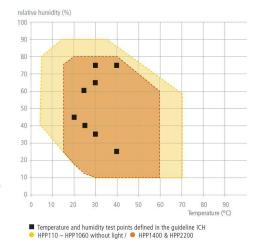
The outstanding precision of the constant climate chambers was optimised with the introduction of our new appliances. If required, the Peltier elements can be controlled individually to ensure even more homogenous temperature and humidity distribution inside the chamber. For supporting IQ/OQ/PQ validation, temperature and humidity control can be adjusted directly on the ControlCOCKPIT with three free-selectable measuring points.

LED light modules

Dimmable LED light protects the environment, reduces energy consumption and ensures ideal conditions of growth. Available alternatives: Cold-white light (6,500 K), warm-white light (2,700 K) or cold-white plus warm-white light, dimmable in 1 % steps, for HPP110 — HPP750.

Note: Within the respective temperature-humidity range, condensation-free permanent operation is possible. To which extent condensation may occur in the threshold range depends on the humidity content of the chamber load and the ambient conditions.

Temperature-humidity working range HPP



CONSTANT CLIMATE CHAMBERS HPP

according to DIN 12880:2007-05, EN 61010-1 (IEC 61010-1), EN 61010-2-010



Interior: Stainless steel, mat. 1.4301 (ASTM 304), deep-

drawn

Textured stainless steel, rear zinc-plated steel, intuitively operated TwinDISPLAY (TFT colour display) with touchscreen Housing:

Double doors: Outside stainless steel, fully insulated, inside glass (size 1060/1400/2200 stainless steel doors with glass sector, fully heated inner glass panes integrated in the full-sight glass door with 2-point locking – compression door lock). Sizes 750, 1060 and 1400 two leaves, size 2200 three leaves

Connection: Mains cable with plug (German type)

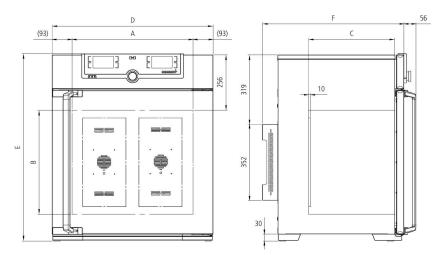
Installation:

4 feet; sizes 410, 750 and 1060 mounted on lockable castors, 1400 and 2200 mounted on height-adjustable and lockable castors

Interfaces:







Model sizes/Descrip	ption			110	260	410	750	1060	1400	2200	
Stainless steel	Volume		approx. l	108	256	384	749	1060	1360	2140	
interior	Width	(A)	mm	560	(540	10	040	1250	1972	
	Height	(B)	mm	480	800		1200		14	150	
	Depth (less 10 mm for fan – Peltier)	(C)	mm	400	!	500	600	850	7	50	
	Max. number of grids/shelves		number	5	9		14		28	42	
	Max. loading per grid/shelf		kg		20		30	20	3	30	
	Max. loading of chamber		kg	150		2	.00		250	330	
	Max. loading per slide-in drip tray		kg	3		4		8		-	
	Max. loading per bottom drip tray		kg	3		4		8		-	
Textured stainless	Width	(D)	mm	745		324	12	224	1435	2157	
steel exterior	Height (sizes 410, 750, 1060, 1400 and 2200 with castors)	(E)	mm	864	1183		1720		19	913	
	Depth (without door handle), door handle + 56 mm	(F)	mm	656		756	856	1107	10	007	
Standard	Stainless steel grids, electropolished		number			2			4	6	
equipment	Water tank including connection hose (sizes 110 - 750: 2.5 litres, sizes 1060/1400/2200: 10 litres)						•				
	Standard works calibration certificate (measuring point chamber center)			+10	°C, 37 °C a	and 30 °C/60	% rh	+25 °C/40	% rh and +4	40 °C/75	
Temperature	Working temperature range without light, without humidity		°C	0 (at least 20 below ambient temperature) to +70						least 10 ambient ure) to +6	
	Working temperature range without light, with humidity		°C	+5 (at least 20 below ambient temperature) to +70) to +70		least 10 ambient ure) to +6	
	Working temperature range with light, without or with humidity		°C	+15 to +40					-		
	Setting temperature range without light, with humidity		°C			+5 to +70			+151	to +60	
	Setting temperature range with light, with humdity		°C		+5	to +70			-		
	Setting temperature range with light, without humditiy		°C		0 t	o +70			-		
	Setting temperature range without light, without humidity		°C			0 to +70			+151	to +60	
	Setting accuracy		°C				0.1				
Humidity	Setting range humidity with light		% rh		10	to 85			-		
,	Setting range humidity without light		% rh			10 to 90			10 1	to 80	
	Setting accuracy		% rh				0.5				
Further data	Electrical load at 230 V, 50/60 Hz	а	pprox. W	650	920	1300	1500	1600	3100	3500	
	Electrical load at 115 V, 50/60 Hz		pprox. W	650	920	1300	1500	1600	2.00	-	
	Peltier elements in the rear		number	2	3	4		6		10	
Packing data	Net weight		pprox. kg	77	122	160	208	260	450	493	
acking data	Gross weight (packed in carton)		pprox. kg	102	173	213	279	424	639	730	
	Width		pprox. kg	830		930	1330	1370	1560	2300	
	Height		prox. mm	1050	1380	1930	1910	1970		200	
	Depth		pprox. mm	800		930	1050	1300		190	
	Depart	u	VOION. IIIIII	000		, , ,	1050	1500		20	

Options	110 26	0 410	750	1060	1400	2200
Voltage 115 V, 50/60 Hz		X2				-
Chamber modification for the application of reinforced perforated stainless steel shelves or stainless steel grids (bearing rails mounted in the working chamber) - includes replacement of standard grids by reinforced grids	-		K1		-	
Light module cold white 6,500 K: LED light strips arranged on the side walls of the interior, 10 for model 110, 14 for model 260/400/750, programme controlled dimming from 0 to 100 % (in 1 % steps), ramp programming in combination with temperature and humidity; not in combination with F6, F7		Т7			-	
Light module cold white 6,500 K + warm white 2,700 K: LED light strips - 10 stripes for model 110, 14 for model 260/400/750 - (5 resp. 7 alternating cold white light strips) and 5 resp. 7 warm white light strips) on the side walls of the interior, programme-controlled dimming from 0 to 100 % (in 1 % steps), ramp programming in combination with temperature and humidity; not in combination with F6, F7		T8			-	
Light module warm white 2,700 K: light strips arranged on the side walls of the interior, 10 strips for model 110, 14 for model 260/400/750, programme-controlled dimming from 0 to 100 % (in 1 % steps), ramp programming in combination with temperature and humidity; not in combination with F6, F7		Т9			-	
Interior socket, ampacity 230 V/2.2 A, can be switched off with the On/Off switch, cannot be switched individually, moisture tight IP68		R3				-
Interior socket (can only be ordered with limited temperature range - max. +70 °C), ampacity 230 V/2.2 A, can be switched on/off via tumbler switch in control panel, moisture tight IP68		R4				-
Entry port, 23 mm clear diameter, for introducing connections at the side, moisture tight, can be closed by flap and silicone stopper, standard positions (F0 and F2 not for model sizes 110 and 260 with light module; F0 - F3 not for model size 110 with light module)		F0 F1 F2 F3				- - -
Entry port, 23 mm clear diameter, left moisture tight, can be closed by flap right and silicone stopper, in special positions (please, state location; not in combination with T7, T8, T9)		F6	F4 F5			-
Entry port (silicone), 40 mm clear diameter, moisture tight, can be closed by silicone stopper, at the back (please, state location; not in combination with T7, T8, T9)		F7				-
4 - 20 mA current loop interface			V3 V6			
100 % rh = 4 - 20 mA) Works calibration certificate for one (freely selectable) temperature and humidity			V7 D00105			
value Compressed air dehumidification (efficient dehumidification of the interior by means of compressed air). Standard works calibration certificate (measuring point chamber centre) at +10 °C with 10 % rh			C9			
Door with lock and key (safety lock) Two locks (one each door) Three locks (one each door)		B6 -	-		B62	- - B63
Door hinged on the left	B8				-	
Potential-free contact (24 V/2 A) with socket, according to NAMUR NE 28 for external monitoring (indicates when setpoint is reached)			Н5			
Potential-free contact for combination error message (e.g. supply failure, sensor fault, fuse)			H6			
Potential-free contact (24 V/2 A) with 2 contacts socket to NAMUR NE 28, for signal generation, controlled by programme segment, for free-selectable functions to be activated (e.g. activation of audible and visual signals, exhaust motors, fans, stirrers, etc.)			H72			
Process-dependent programmable One interlocking system door lock Two interlocking systems (one each door) Three interlocking systems (one each door)		D4 -	-		D42	- - D43
Door-open-recognition One Two (one each door) Three (one each door)		V5 -	-		V52	- - V53
Flexible Pt100 for positioning in chamber or in load with socket, 4-pin, according to NAMUR NE 28, for external temperature recording (load temperature) max. 3 sensors			H4			

Options	110	260	410	750	1060	1400	2200
Flexible Pt100 temperature sensor, positioned flexibly in chamber or load, for local temperature measurement (up to 3 additional sensors are possible). The measured temperature can, if required, be indicated on the display, recorded in the integral data store, and can be documented via the AtmoCONTROL software				Н8			
MobileALERT, notification by SMS in case of any error or alarm of the device. Requires option H6				C3			
Castor frame (2-part), height 140 mm	F	9			-		

Accessories	110	260	410	750	1060	1400	2200
Stainless steel grid, electropolished	E20165	E28	891	E20182	B41251	B38	955
Additional reinforced stainless steel grid, electropolished, max. loading 60 kg; size 750 with guide bars and fixing screws (only in connection with option K1). Please consider max. loading of chamber	E29767	E29	766	B32190	B32550	-	
Perforated stainless steel shelf	B00325	B29	725	B00328	B32549	-	
Additional reinforced stainless steel shelf, max. loading 60 kg; with guide bars and fixing screws (only in connection with option K1). Please consider max. loading of chamber		-		B32191		-	
Stainless steel slide-in drip tray, 15 mm rim (may affect the temperature distribution) - cannot be used in connection with option K1	E02073	E29	726	E02075	B32599	-	
Stainless steel slide-in drip tray, 15 mm rim, with guide bars and fixing screws (may affect the temperature distribution) - can be used only in connection with option K1		-		B32763		-	
Stainless steel bottom drip tray, 15 mm rim (may affect the temperature distribution) - cannot be used in connection with option K1	B04359	B29	722	B04362	B29769	-	
Stainless steel bottom drip tray, 15 mm rim (may affect the temperature distribution) - can be used only in connection with option K1		-		B34055		-	
Holder for water tank (sizes 110 - 750: 2.5 litres, sizes 1060/1400/2200: 10 litres) for mounting on the rear of the appliance. Standard equipment for sizes 750, 1060, 1400 and 2200		E32172				-	
Central water supply with filter cartridges for connection to the domestic water supply. Product information on demand				ZWVR6			
Central water supply without filter cartridges for connection to the domestic water supply (only for demineralised water with a conductivity of 5 to 10 μ S/cm and a pH value between 5 and 7). Product information on demand				ZWVR7			
Guarantee extension by 1 year	GA2Q5		GA3Q5			GA4Q5	
USB-Ethernet adapter				E06192			
Ethernet connection cable 5 m for computer interface				E06189			
USB User-ID stick (with User-ID licence): Oven-linked authorisation licence (User-ID-programme) on Memory-stick, prevents undesired manipulation by unauthorised third parties. When reordering please specify serial number				B33170			
Set of height adjustable feet (4 pcs)	B29	768			-		
Stacking set (4 pcs) for stacking of appliances of same size	B29744				-		
Flush-fit unit (stainless steel frame covering gap between oven and wall opening), with air slots	B29734	B29738	B42116	B29	742	-	
Flush-fit unit (stainless steel frame covering gap between oven and wall opening), without air slots	B29735	B29739	B42117	B29	743	-	
Subframe, adjustable in height (height 500 mm)	B29749	B29751			-		
Subframe, on castors (height 560 mm)	B29750				-		
Subframe, adjustable in height, height 130 mm, for example for units with fresh air filter	B33661	B33664			-		
FDA confroming software AtmoCONTROL (FDA edition). Meets the requirements for the use of electronically stored data sets and electronic signatures as laid down in Regulation 21 CFR Part 11 of the US Food and Drug Administration (FDA). Base licence for the control of one unit. Respective IQ/OQ documents available in German and English language (without surcharge)				FDAQ1			
Integration of additional units (up to max. 15 units) into an already existent FDA-software licence				FDAQ2			
IQ document with device-specific works test data, OQ/PQ check list as support for validation by customer				D00124			
IQ/OQ document with device-specific works test data for one free-selectable temperature value, incl. temperature distribution survey at Memmert for 27 measuring points to DIN 12880:2007-05. PQ check list as support for validation by customer. 305 € for further temperature values and validation at customer site on demand (GER, AT, CH only)				D00127			
IQ/OQ document with device-specific works test data for one free-selectable temperature and humidity value, incl. temperature distribution survey at Memmert for 27 measuring points (26 measuring points on mod. HPP1400) to DIN 12880:2007-05, PQ check list as support for validation by customer. Price for validation at customer site on demand (GER, AT, CH only)				D00136			
IQ/OQ document with device-specific works test data for one free-selectable temperature and humidity value, and measuring of light intensity, incl. temperature distribution survey at Memmert for 27 measuring points to DIN 12880:2007-05, PQ check list as support for validation by customer. Price for validation at customer site on demand (GER, AT, CH only)				D00137			
External measuring instrument with sensors for daylight and UV-light. Product information on demand		B04	713			-	
External measuring instrument with additional measuring head for temperature and humidity measurement. Product information on demand				B04714			





Humidity chamber HCP with TwinDISPLAY AtmoCONTROL software

Model sizes: 50 / 105 / 150 / 240

+18 °C to +90 °C

Humidity 20 to 95% rh

HUMIDITY CHAMBER HCP with active humidity control from 20 % to 95 % rh and unsurpassed real temperature-humidity homogeneity over the entire interior, this nearly condensation-free climate chamber offers the full range of comfort, reliability and safety. It is ideally suited for environmental tests, accelerated life tests, stress tests of drug substance according to ICH Q1A and 85/85 tests to IEC 60068-2-67 and IEC 60068-2-78. It is also used in building physics and biological research.







Optimum homogeneity of humidity and temperature

Active humidity control guarantees ideal homogeneity of temperature and humidity as well as short recovery times after opening the door. In addition, in combination with heating on all six sides, including the heated inner glass door, it minimises vaporisation in the interior and thus the risk of condensed water dripping onto the test object. An aluminium thermal conduction layer supports the optimal temperature distribution and serves as a heat accumulator if there is a temporary power failure.

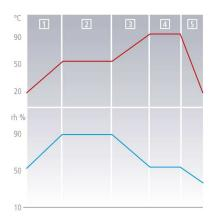
Comfortable equipment for accelerated service life tests

Service life tests such as 85/85 tests run over 1,000 hours and more. The humidity chamber HCP offers a wide range of comfort functions: Standard entry ports at the back, battery-buffered ControlCOCKPIT (option), with SetpointWAIT function process time does not start until the set temperature is reached, alarm messages can be sent via e-mail or SMS (option) and much more.

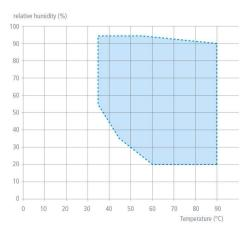
Ramp programming

Essential for the exact simulation of environmental conditions in research: intuitive and fast ramp programming. Thanks to the AtmoCONTROL software, different set values of temperature and humidity can be combined on time ramps.

Ramp programming



Temperature-humidity working range



Note: Within the respective temperature-humidity range, permanent operation is possible (at an ambient temperature of 22 °C \pm 3 K; relative humidity < 50 %). Condensation may occur in the threshold range. To which extent depends on the humidity content of the chamber load and the ambient conditions.

according to DIN 12880:2007-05, EN 61010-1 (IEC 61010-1), EN 61010-2-010



Stainless steel, material 1.4301 (ASTM 304), deep-Interior:

drawn, seamlessly welded

Housing:

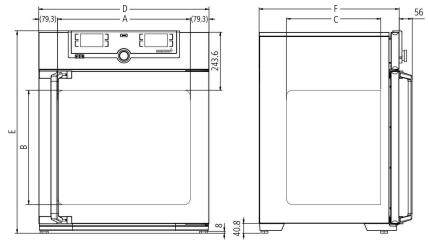
Textured stainless steel, rear zinc-plated steel, intuitively operated TwinDISPLAY (TFT colour display) with touchscreen; fully insulated stainless steel door and heated inner glass door

Connection: Mains cable with plug (German type)

4 adjustable feet Installation:

Interfaces:





Model sizes/Descrip	ption			50	105	150	240		
Stainless steel	Volume	aj	pprox. I	56	107	156	241		
interior	Width	(A)	mm	400	56	50	600		
	Height	(B)	mm	425	480	700	810		
	Depth (less 35 mm for fan)	(C)	mm	330	40	00	500		
	Max. number of grids/shelves	n	umber	5	6	10	12		
	Max. loading per grid/shelf		kg		1	5			
	Max. loading of chamber		kg	75	90	120	140		
Textured stainless	Width	(D)	mm	559	71	19	759		
steel exterior	Height (variable through adjustable feet)	(E)	mm	795	850	1070	118		
	Depth (without door handle), door handle +56 mm	(F)	mm	521	59	91	691		
	Fully insulated heated stainless steel door								
	Additional heated inner glass door								
Standard	Stainless steel shelves, perforated	n	umber	1		2			
equipment	Entry port (silicone), 40 mm clear diameter, moisture tight, can be closed by silicone stopper, at the back, centre left			•					
	Door-open-recognition incl. alarm, shuts down fan								
	Standard works calibration certificate (measuring point chamber center)				+60 °C wi	th 75 % rh			
Temperature	Working temperature range		°C	at least 7	above ambi	ent tempera 90	ture up 1		
	Setting temperature range		°C		+18 t	o +90			
	Setting accuracy		°C		0	.1			
Humidity	Capacitive humidity sensor for measuring and displaying the relative humidity								
·	Active microprocessor control for humidifying and dehumidifying (20 – 95 % rh), incl. digital indication and auto-diagnostic system ensures even more rapid reaching of set humidity and very short recovery times. Humidity supply with water (only for demineralised water with a conductivity of 5 to 10 μ S/cm and a pH value between 5 and 7; from an external tank) by a self-priming pump; integral bacteria block by generating hot steam, dehumidifying via sterile filter					•			
	Setting range active humidity control		% rh			and rh-Off			
	Setting accuracy		% rh		0	.5			
Further data	Electrical load at 230/115 V, 50/60 Hz	ар	prox. W	1520	1720	1800	184		
Packing data	Net weight	ap	prox. kg	55	75	90	110		
-	Gross weight (packed in carton)	ap	prox. kg	74	100	116	145		
	Width		orox. mm	730	80	00	840		
	Height	app	orox. mm	950	1030	1250	136		
	Depth	app	orox. mm	640	80	00	900		
Order No. Humidi	ty Chambers			HCP50	HCP105	HCP150	HCP2		

Options		50	105	150	240
Voltage 115 V, 50/60 Hz			X		
Battery-buffered ControlCOCKPIT: uninterrupte therefore complete documentation of all parameters.	ed supply for the entire display unit (ControlCOCKPIT) and meters even when there is a power failure		C	2	
Peltier cooling unit: enables low working temp	perature even at higher ambient temperatures		-	K	5
Entry port, 23 mm clear diameter, at the side	left centre/top		F	1	
	right centre/top		F	3	
4 - 20 mA current loop interface	Temperature controller, actual value (0 to $+100$ °C = $4 - 20$ mA)		V	/3	
	Humidity controller, actual value (0 to 100 % rh = 4 $^{\circ}$ 20 mA)		V	77	
Works calibration certificate for one (freely selecustomer specification	ectable) temperature and humidity value according to		D00)105	
Start-up of HCP and brief training (GER, AT, CH	only) through Memmert service, not subject to discount		K	(9	
Door hinged on the left			В	8	
Potential-free contact (24 V/2 A) with socket t points of temperature and humidity are reach	o NAMUR NE 28 for external monitoring; indicates when set ed		Н	15	
Potential-free contact for combination error me	essage (e.g. supply failure, sensor fault, fuse)		Н	16	
MobileALERT, notification by SMS in case of an	ny error or alarm of the device. Requires option H6		C	:3	
MobileALERT for 2 alarm notifications; temper	rature and humidity alarm		C	.4	

Accessories	50	105	150	240
Additional perforated stainless steel shelf	E35160	E37	418	E35158
Additional stainless steel grid, electropolished	E20164	E20	165	E43118
Subframe (622 mm high) adjustable in height (sizes 150/240: should not be used for 2 stacked units)	B33504	B33	505	B33506
Subframe (130 mm high); sizes 150/240: only in combination with the corresponding stacking sets for stacked appliances	B33507	B33	508	B33509
Subframe, on castors (height 120 mm; stainless steel, material 1.4301)		-		B43598
Central water supply with filter cartridges for connection to the domestic water supply. Product information on demand		ZW	VR6	
Central water supply without filter cartridges for connection to the domestic water supply (only for demineralised water with a conductivity of 5 to 10 μ S/cm and a pH value between 5 and 7). Product information on demand		ZW	VR7	
Guarantee extension by 1 year		GA:	3Q5	
USB-Ethernet adapter		E06	192	
Ethernet connection cable 5 m for computer interface		E06	189	
USB User-ID stick (with User-ID licence): Oven-linked authorisation licence (User-ID-programme) on Memory-stick, prevents undesired manipulation by unauthorised third parties. When reordering please specify serial number		B33	170	
Stacking set (4 pcs) for stacking of appliances of same size	B29	744		-
Stacking set (consisting of stacking corners, one connecting plate for the rear, two wall brackets) for stacking of two units of same size		-	B42114	-
Stacking set (consisting of stacking corners, one connecting plate for the rear, two wall brackets) for stacking of two units of same size (only in combination with subframe B33509 or B43598)		-		B48129
FDA confroming software AtmoCONTROL (FDA edition). Meets the requirements for the use of electronically stored data sets and electronic signatures as laid down in Regulation 21 CFR Part 11 of the US Food and Drug Administration (FDA). Base licence for the control of one unit. Respective IQ/OQ documents available in German and English language (without surcharge)		FD.	AQ1	
Integration of additional units (up to max. 15 units) into an already existent FDA-software licence		FD/	AQ2	
IQ document with device-specific works test data, OQ/PQ check list as support for validation by customer		D00	124	
IQ/OQ document with device-specific works test data for one free-selectable temperature and humidity value, incl. temperature distribution survey at Memmert for 27 measuring points to DIN 12880:2007-05, PQ check list as support for validation by customer. Price for validation at customer site on demand (GER, AT, CH only)		D00	136	
External measuring instrument with additional measuring head for temperature and humidity measurement. Product information on demand		B04	714	



CO₂-cooled climate chamber ICHeco with TwinDISPLAY + AtmoCONTROL software

Model sizes: 110 / 260 / 750

ICHeco / ICH with humidity control

ICHeco L / ICH L with humidity control and light ICH C with humidity and CO₂ control

Temperature range with humidity

Humidity range 10 to 80 % rh

Temperature range without humidity

ICHeco / ICH -10 °C to +60 °C ICHeco L / ICH L 0 °C to +60 °C +10 °C to +50 °C

CLIMATE CHAMBER ICHeco These environmentally-friendly stability testing chambers operate with climate-friendly CO₂ (R744) as refrigerant. Powerful and climate-friendly at the same time, they are especially designed for testing pharmaceuticals according to ICH, Q1A and Q1B (option 2) as well as for testing the stability of cosmetics and foodstuffs. Guaranteed 100% AtmoSAFE: Temperature and humidity are distributed homogeneously and stable throughout the interior.



Refrigerant CO₂ is climate-friendly

The decision for a CO_2 -cooled climate chamber ICHeco makes sense. The refrigerant CO_2 (R744) is almost climate-neutral in contrast to refrigerants with fluorinated greenhouse gases (e.g. R134a). Legal restrictions for use are therefore completely excluded in the future. R744 is neither flammable nor toxic and does not cause ozone depletion in the atmosphere.



Refrigerant CO₂ ensures better cooling performance

An ICHeco is virtually maintenance-free and extremely powerful. Compared to appliances with refrigerant R134a, it scores with faster cooling-down times. The Memmert climate chambers ICH with refrigerant R134a will be available in parallel.



All-round protection of samples

No icing, no drying out of samples, no dehumidification of the working chamber. Cooling aggregate and heating of the ICHeco/ICH are situated outside the working chamber in the air jacket surrounding the entire chamber thus ensuring quick and precise temperature control. Furthermore, the motor-driven forced air circulation, adjustable in 10 % steps, ensures particularly homogenous temperature distribution.

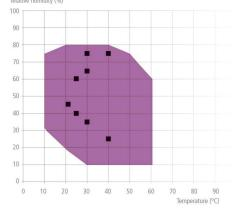


Optionally with illumination unit (ICHeco L / ICH L) or CO₂ control (ICH C)

For tests according to ICH Q1B, option 2, an illumination unit with standard light D65 is available if required. The light sources are fluorescent lamps with cold white light (daylight: light colour 865, 6,500 K) and UV lamps in the spectral range 320 - 400 nm. Especially for tests in the construction industry model ICH C is available with a digitised, electronic CO_2 control with automatic zero setting, NDIR measuring method, self-diagnosis system, acoustic error display and air pressure compensation.



Temperature-humidity working range



Within the respective temperature-humidity range, condensation-free permanent operation is possible. To which extent condensation may occur in the threshold range depends on the humidity content of the chamber load and the

ambient conditions.

■ Temperature and humidity test points defined in the ICH guideline



CLIMATE CHAMBERS ICHeco

according to DIN 12880:2007-05, EN 61010-1 (IEC 61010-1), EN 61010-2-010

Standard units are safety-approved and bear the test marks: $\,$ C \in ERIC



Stainless steel, mat. 1.4301 (ASTM 304), deep-Interior:

drawn

Textured stainless steel, rear zinc-plated steel, intuitively operated TwinDISPLAY (TFT colour display) with touchscreen Housing:

Double doors: Outside stainless steel, fully insulated, inside glass (size 750: two leaves)

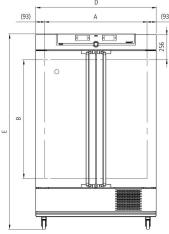
Mains cable with plug (German type) Connection:

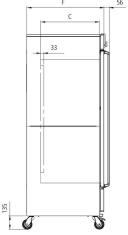
Installation: Mounted on lockable castors

Interfaces:

Ethernet USB







	<u> </u>	U	. @		()
Model sizes/Descrip	otion		110	260	750
Stainless steel	Volume	approx. I	108	256	749
interior	Width	(A) mm	560	640	1040
	Height	(B) mm	480	800	1200
	Depth (less 33 mm for fan)	(C) mm	400	500	600
	Max. number of grids/shelves	number	5	9	14
	Max. loading per grid/shelf	kg	2	0	30
	Max. loading of chamber	kg	150	20	00
	Max. loading per slide-in drip tray	kg	3	4	8
	Max. loading per bottom drip tray	kg	3	4	8
Textured stainless	Width	(D) mm	745	824	1224
steel exterior	Height (with castors)	(E) mm	1233	1552	1950
	Depth (without door handle), door handle + 56 mm	(F) mm	585	685	785
Standard	Stainless steel grids, electropolished	number		2	
equipment	Entry port (silicone), 40 mm clear diameter, moisture tight, can be closed by a silicone stopper, standard position at the back			•	
	Water tank including connection hose			•	
	Standard works calibration certificate (measuring point chamber center)		+10 °C, +	37 °C and +3 60 % rh	30 °C with
Temperature	Working temperature range without humidity ICHeco (not suitable for long-term storing at sub-zero temperatures. During permanent operation, the glass door may ice over)	°C			
	Working temperature range ICHeco /ICHeco L with humidity and/or light	°C		+10 to +60	
	Working temperature range ICHeco L without humidity	°C		0 to +60	
	Setting temperature range ICHeco	°C		-10 to +60	
	Setting temperature range ICHeco L	°C		0 to +60	
	Setting accuracy	°C		0.1	
Humidity	Setting range humidity	% rh		10 to 80	
·	Setting accuracy	% rh		0.5	
Light	Illumination unit (only model ICHeco L) acc. ICH Q1B, option 2; separately switchable via controller, one box; Number of fluorescent lights with cold white light (size 110: 3, size 260/750: 4), light colour 865 6,500 K; Number of fluorescent lights with UV lamps (all sizes: 2), spectral range from 320 to 400 nm; (daylight and UV light comply with standard illuminant D65)			•	
Further data	Electrical load at 230 V, 50 Hz ICHeco	approx. W		1350	
	Electrical load at 230 V, 50 Hz ICHeco L	approx. W	14	50	1550
Packing data	Net weight	approx. kg	114	165	254
5	Gross weight (packed in carton)	approx. kg	142	222	324
	Width	approx. mm	880	930	1330
	Height	approx. mm	1410	1760	2150
	Depth	approx. mm	810	930	1050
Order No. Climate	·		ICH110eco	ICH260eco	ICH750ec
ICHeco = Climate			.211110000	.211200000	.2117 5000

Accessories	110	260	750
Stainless steel grid, electropolished	E20165	E28891	E20182
Additional reinforced stainless steel grid, electropolished, max. loading 60 kg; size 750 with guide bars and fixing screws (only in connection with option K1). Please consider max. loading of chamber	E29767	E29766	B32190
Perforated stainless steel shelf	B00325	B29725	B00328
Additional reinforced stainless steel shelf, max. loading 60 kg; with guide bars and fixing screws (only in connection with option K1). Please consider max. loading of chamber		-	B32191
Stainless steel slide-in drip tray, 15 mm rim (may affect the temperature distribution) - cannot be used in connection with option K1	E02073	E29726	E02075
Stainless steel slide-in drip tray, 15 mm rim, with guide bars and fixing screws (may affect the temperature distribution) - can be used only in connection with option K1		-	B32763
Stainless steel bottom drip tray, 15 mm rim (may affect the temperature distribution) - cannot be used in connection with option K1	B04359	B29722	B04362
Stainless steel bottom drip tray, 15 mm rim (may affect the temperature distribution) - can be used only in connection with option K1		-	B34055
Holder for water tank (2.5 litres) for mounting on the rear of the appliance. Standard equipment for size 750	E32	172	-
Central water supply with filter cartridges for connection to the domestic water supply. Product information on demand		ZWVR6	

Accessories	110	260	750
Central water supply without filter cartridges for connection to the domestic water supply (only for demineralised water with a conductivity of 5 to 10 μS/cm and a pH value between 5 and 7). Product information on demand		ZWVR7	
USB-Ethernet adapter		E06192	
Ethernet connection cable 5 m for computer interface		E06189	
USB User-ID stick (with User-ID licence): Oven-linked authorisation licence (User-ID-programme) on Memory-stick, prevents undesired manipulation by unauthorised third parties. When reordering please specify serial number		B33170	
FDA confroming software AtmoCONTROL (FDA edition). Meets the requirements for the use of electronically stored data sets and electronic signatures as laid down in Regulation 21 CFR Part 11 of the US Food and Drug Administration (FDA). Base licence for the control of one unit. Respective IQ/OQ documents available in German and English language (without surcharge)		FDAQ1	
Integration of additional units (up to max. 15 units) into an already existent FDA-software licence		FDAQ2	
IQ document with device-specific works test data, OQ/PQ check list as support for validation by customer		D00124	
IQ/OQ document with device-specific works test data for one free-selectable temperature value, incl. temperature distribution survey at Memmert for 27 measuring points to DIN 12880:2007-05. PQ check list as support for validation by customer. 305 € for further temperature values and validation at customer site on demand (GER, AT, CH only)		D00127	
IQ/OQ document with device-specific works test data for one free-selectable temperature and humidity value, incl. temperature distribution survey at Memmert for 27 measuring points to DIN 12880:2007-05, PQ check list as support for validation by customer. Price for validation at customer site on demand (GER, AT, CH only)		D00136	
IQ/OQ document with device-specific works test data for one free-selectable temperature and humidity value, and measuring of light intensity, incl. temperature distribution survey at Memmert for 27 measuring points to DIN 12880:2007-05, PQ check list as support for validation by customer (models ICHeco L/ICH L). Price for validation at customer site on demand (GER, AT, CH only)		D00137	
External measuring instrument with sensors for daylight and UV-light. Product information on demand (models ICHeco L/ICH L)		B04713	
External measuring instrument with additional measuring head for temperature and humidity measurement. Product information on demand		B04714	

CLIMATE CHAMBERS ICH

according to DIN 12880:2007-05, EN 61010-1 (IEC 61010-1), EN 61010-2-010

Standard units are safety-approved and bear the test marks: $\,$ C \in $\,$ ENI



Stainless steel, mat. 1.4301 (ASTM 304), deep-Interior:

drawn

Housing:

Textured stainless steel, rear zinc-plated steel, intuitively operated TwinDISPLAY (TFT colour display) with touchscreen

Double doors: Outside stainless steel, fully insulated, inside glass (size 750: two leaves)

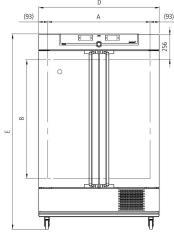
Mains cable with plug (German type) Connection:

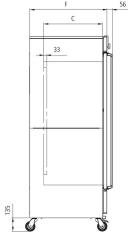
Mounted on lockable castors Installation:

Interfaces:

Ethernet USB D LAN D







Model sizes/Descrip	ption		110	260	750	
Stainless steel	Volume	approx. l	108	256	749	
nterior	Width	(A) mm	560	640	104	
	Height	(B) mm	480	800	120	
	Depth (less 33 mm for fan)	(C) mm	400	500	60	
	Max. number of grids/shelves	number	5	9	14	
	Max. loading per grid/shelf	kg	2		30	
	Max. loading of chamber	kg	150		00	
	Max. loading per slide-in drip tray	kg	3	4	8	
	Max. loading per bottom drip tray	kg	3	4	8	
extured stainless	Width	(D) mm	745	824	122	
teel exterior	Height (with castors)	(E) mm	1233	1552	19	
	Depth (without door handle), door handle + 56 mm	(F) mm	585	685	78	
tandard	Stainless steel grids, electropolished	number		2		
equipment	Entry port (silicone), 40 mm clear diameter, moisture tight, can be closed by a silicone stopper, standard position at the back			•		
	Water tank including connection hose			•		
	Standard works calibration certificate (measuring point chamber center)		+10 °C, +3	37 °C and + 60 % rh	30 °C v	
emperature -	Working temperature range without humidity ICH (not suitable for long-term storing at sub-zero temperatures. During permanent operation, the glass door may ice over)	°C	-10 to +60			
	Working temperature range ICH/ICH L with humidity and/or light	°C		+10 to +60)	
	Working temperature range ICH C with and without humidity	°C	+10 to +50			
	Working temperature range ICH L without humidity	°C	0 to +60			
	Setting temperature range ICH	°C		-10 to +60		
	Setting temperature range ICH L	°C		0 to +60		
	Setting temperature range ICH C	°C		+10 to +50)	
	Setting accuracy	°C		0.1		
lumidity	Setting range humidity	% rh		10 to 80		
•	Setting accuracy	% rh		0.5		
002 / 02	Digital electronic CO ₂ control with autozero, NDIR system, with auto-diagnostic system and acoustic fault indication, barometric pressure compensation (only ICH C), setting range	% CO ₂	0 to	20	0 to	
	Setting accuracy CO ₂ (only model ICH C)	% CO ₂		0.1		
	Control accuracy CO ₂ at 0 – 10 % CO ₂	%	+/-	0.2	+/-	
	Control accuracy CO ₂ at 11 – 15 % CO ₂	%	+/-	0.5	-	
ight	Illumination unit (only model ICH L) acc. ICH Q1B, option 2; separately switchable via controller, one box; Number of fluorescent lights with cold white light (size 110: 3, size 260/750: 4), light colour 865 6,500 K; Number of fluorescent lights with UV lamps (all sizes: 2), spectral range from 320 to 400 nm; (daylight and UV light comply with standard illuminant D65)			•		
urther data	Electrical load at 230/115 V, 50/60 Hz ICH L	approx. W	14	50	155	
	Electrical load at 230/115 V, 50/60 Hz ICH and ICH C	approx. W		1350		
acking data	Net weight	approx. kg	109	160	24	
acting data	Gross weight (packed in carton)	approx. kg	137	217	31	
	Width	approx. mm	880	930	133	

Accessories	110	260	750
Stainless steel grid, electropolished	E20165	E28891	E20182
Additional reinforced stainless steel grid, electropolished, max. loading 60 kg; size 750 with guide bars and fixing screws (only in connection with option K1). Please consider max. loading of chamber	E29767	E29766	B32190
Perforated stainless steel shelf	B00325	B29725	B00328
Additional reinforced stainless steel shelf, max. loading 60 kg; with guide bars and fixing screws (only in connection with option K1). Please consider max. loading of chamber		-	B32191
Stainless steel slide-in drip tray, 15 mm rim (may affect the temperature distribution) - cannot be used in connection with option K1	E02073	E29726	E02075
Stainless steel slide-in drip tray, 15 mm rim, with guide bars and fixing screws (may affect the temperature distribution) - can be used only in connection with option K1		-	B32763
Stainless steel bottom drip tray, 15 mm rim (may affect the temperature distribution) - cannot be used in connection with option K1	B04359	B29722	B04362
Stainless steel bottom drip tray, 15 mm rim (may affect the temperature distribution) - can be used only in connection with option K1		-	B34055
Holder for water tank (2.5 litres) for mounting on the rear of the appliance. Standard equipment for size 750	E32	172	-
Central water supply with filter cartridges for connection to the domestic water supply. Product information on demand		ZWVR6	
Central water supply without filter cartridges for connection to the domestic water supply (only for demineralised water with a conductivity of 5 to 10 μS/cm and a pH value between 5 and 7). Product information on demand		ZWVR7	
USB-Ethernet adapter		E06192	
Ethernet connection cable 5 m for computer interface		E06189	
USB User-ID stick (with User-ID licence): Oven-linked authorisation licence (User-ID-programme) on Memory-stick, prevents undesired manipulation by unauthorised third parties. When reordering please specify serial number		B33170	
FDA confroming software AtmoCONTROL (FDA edition). Meets the requirements for the use of electronically stored data sets and electronic signatures as laid down in Regulation 21 CFR Part 11 of the US Food and Drug Administration (FDA). Base licence for the control of one unit. Respective IQ/OQ documents available in German and English language (without surcharge)		FDAQ1	
Integration of additional units (up to max. 15 units) into an already existent FDA-software licence		FDAQ2	
IQ document with device-specific works test data, OQ/PQ check list as support for validation by customer		D00124	
IQ/OQ document with device-specific works test data for one free-selectable temperature value, incl. temperature distribution survey at Memmert for 27 measuring points to DIN 12880:2007-05. PQ check list as support for validation by customer. 305 € for further temperature values and validation at customer site on demand (GER, AT, CH only)		D00127	
IQ/OQ document with device-specific works test data for one free-selectable temperature and humidity value, incl. temperature distribution survey at Memmert for 27 measuring points to DIN 12880:2007-05, PQ check list as support for validation by customer. Price for validation at customer site on demand (GER, AT, CH only)		D00136	
IQ/OQ document with device-specific works test data for one free-selectable temperature and humidity value, and measuring of light intensity, incl. temperature distribution survey at Memmert for 27 measuring points to DIN 12880:2007-05, PQ check list as support for validation by customer (models ICHeco L/ICH L). Price for validation at customer site on demand (GER, AT, CH only)		D00137	
IQ/OQ document with device-specific works test data for one free-selectable CO ₂ , humidity and temperature value, incl. temperature distribution survey at Memmert for 27 measuring points to DIN 12880:2007-05, PQ check list as support for validation by customer (models ICH C). Price for validation at customer site on demand (GER, AT, CH only)		D38897	
External measuring instrument with sensors for daylight and UV-light. Product information on demand (models ICHeco L/ICH L)		B04713	
External measuring instrument with additional measuring head for temperature and humidity measurement. Product information on demand		B04714	



Climatic test chamber CTC with humidity control Temperature test chamber TTC "Celsius" standard software

Model size: 256
- 42 °C to +190 °C (without humidity)
+10 °C to +95 °C (CTC with humidity)
Humidity 10 to 98 % rh (CTC)

CLIMATIC TEST CHAMBER CTC / TEMPERATURE

TEST CHAMBER TTC 100% AtmoSAFE: In Memmert environmental test chambers CTC and TTC, the perfect atmosphere for climate and temperature tests, specifically in accordance with IEC 60068 are simulated. Ramp operation, active humidification and dehumidification of 10 to 98 % rh and precise temperature control from -42 °C to +190 °C (without humidity) with humidity control from +10 °C to +95 °C provide unlimited flexibility for controlled material and function tests as well as ageing tests.





Reliable and efficient climate technology

The components of the climate system interact perfectly for quick, precise and energy-saving temperature changes. The 3-layer insulation system for the chamber, derived from aerospace engineering applications, impresses with an excellent K-value and prevents moisture penetration of the insulation material. The electronically controlled injection of refrigerants guarantees an optimal cooling performance and thanks to the automatic defrosting system, the TTC and CTC test chambers run in continuous operation without interruption.

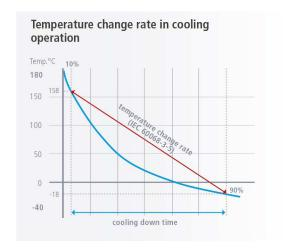


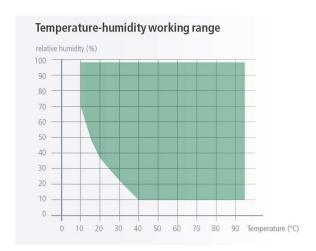
The stainless steel evaporator stands out with a long and corrosion-free life and the twin-compressor, regulated according to the output, saves valuable energy. The temperature-dependent speed-controlled condenser fan ensures low noise level in partial load operation.



Economical at high performance

The high level of standardisation and the highly efficient principle of equal parts in production at Memmert allow an extensive range of standard features, along with constantly excellent quality at an outstanding cost/benefit ratio. However, this high-performance duo proves to be extremely cost-efficient not only in their procurement costs, but also in their operating costs. Thanks to the steam generator and the twin compressor, which is regulated according to the output, the CTC consumes only about half of what standard environmental simulation chambers do in climate control operation.





According to Newton's law of cooling, the rate of temperature change follows an exponential curve. The rate of temperature change calculated according to IEC 60068-3-5 applies to cooling from 90 % to 10 %. In the upper temperature range, the rate of temperature change is significantly higher, in the lower temperature range it is significantly lower.

Note:

Within the respective temperature-humidity range, condensation-free permanent operation is possible. To which extent condensation may occur in the threshold range depends on the humidity content of the chamber load and the ambient conditions.

ENVIRONMENTAL TEST CHAMBERS CTC / TTC

according to DIN 12880:2007-05, EN 61010-1 (IEC 61010-1), EN 61010-2-010, IEC 60068



Interior: Stainless steel, material 1.4301 (ASTM 304)

Textured stainless steel, rear zinc-plated steel, aesthetic functional glass-stainless steel operating panel with multifunction display and input module Housing:

Door: Stainless steel, fully insulated, heated

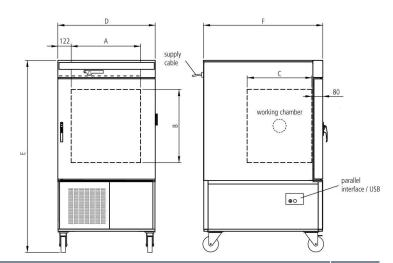
Mains cable with plug (CEE) Connection: Installation: Mounted on lockable castors

Interfaces:





Ethernet interface is optional (extra cost)



Height (B) mm 670 Depth (C) mm 597 Support this for stainless steel grids number 6 Max. loading per grid kg 25 Max. loading ger grid kg 275 Max. loading ger grid kg 275 Max. loading of chamber kg 100 Evitured stainless steel grids number (E) mm 1730 Depth (without door handle), depth of door handle 50 mm (I) mm 1730 Lockable castors for ease of transport Stainless steel grids, electropolished equipment Entry port right, 80 mm, with stopper High-performance air fan, speed adjustable in 10 % steeps with monitoring function of fan speed and automatic speed adjustment Works calibration certificate (measuring point chamber centre) Works calibration certificate (measuring point chamber centre) Electronic microprocessor temperature controller with Pt100 and auto-diagnostic system Imperature ange with humidity control Temperature range without humidity control Temperature change rate in heating operation (acc. to IEC 60068-3-5) -40 °C to +180 °C measured at an ambient temperature of 22 °C 42 to +190 °C and bumidity > 20 %) Temperature change rate in heating operation (acc. to IEC 60068-3-5) +180 °C to -40 °C measured at an ambient temperature of 22 °C and bumidity > 20 %) Temperature change rate in heating operation (acc. to IEC 60068-3-5) +180 °C to -40 °C measured at an ambient temperature of 22 °C and bumidity > 20 %) Temperature uniformity in chamber (setpoint dependent) Humidity Capacitive humidity sensor Active microprocessor centrol for humidifying and dehumidifying 10 -98 % h) incl. digital indication and auto-diagnostic system ensures rapid reaching of set humidity and very short recovery times; humidity supply with water (only for demineralised water with a conductivity of 5 to 10 µS/cm and a pH value between 5 and 7; from an external altaly, by self-printing pump Humidity Electronic microprocessor control for humidifying and dehumidifying 10 -98 % h) incl. digital indication and auto-diagnostic system ensures rapid reaching of set humidity and very short recovery times; humidity supp	Stainless steel	Volume		approx. I	25	56
Depth Support ibs for stainless steel girlds	interior	Width	(A)	mm	64	10
Support ribs for stainless steel grids Max. loading per grid Max. loading of chamber Width (plus 20 mm for silicone plug and 5 mm for interfaces) Width (plus 20 mm for silicone plug and 5 mm for interfaces) Depth (without door handle), depth of door handle 50 mm Fully insulated heated stainless steel door Lockable castors for ease of transport Stainless steel grids, electropolished equipment Stainless steel grids, electropolished equipment Morks calibration certificate (measuring point chamber centre) Works calibration certificate (measuring point chamber centre) Electronic microprocessor temperature controller with Pt100 and auto-diagnostic system Emperature Electronic microprocessor temperature controller with Pt100 and auto-diagnostic system Emperature angle with humidity control Temperature range with humidity control Setting accuracy Emperature change rate in heating operation (acc. to IEC 60068-3-5) -40 °C to +180 °C measured at an ambient temperature of 22 °C Emperature change rate in heating operation (acc. to IEC 60068-3-5) +80 °C to -40 °C measured at an ambient temperature variation in time acc. to DIN 12880-2007-05 (setpoint dependent of min. temperature up to +150 °C and humidity > 20 %) Emperature variation in time acc. to DIN 12880-2007-05 (setpoint dependent of min. temperature up to +150 °C and humidity > 20 %) Emperature warration in time acc. to DIN 12880-2007-05 (setpoint dependent of min. temperature up to +150 °C and humidity sensor Active microprocessor control for humidifying and dehumidifying 10 - 98 % h) incl. digital indication and auto-diagnostic system ensures spaid reaching of set humidity and very short recovery times, humidity supply with water (only for demineralised water with a conductivity of 5 to 10 µS/cm and a ph value between 5 and 7, from an external anti-diagnostic system ensures rapid reaching of set humidity and very short recovery times, humidity supply with water (only for demineralised water with a conductivity of 5 to 10 µS/cm and a ph value b		Height	(B)	mm	67	70
Max. loading per grid Max. loading per grid Max. loading per grid Max. loading of chamber Middl (plus 20 mm for silicone plug and 5 mm for interfaces) Middl (plus 20 mm for silicone plug and 5 mm for interfaces) Middl (plus 20 mm for silicone plug and 5 mm for interfaces) Middl (plus 20 mm for silicone plug and 5 mm for interfaces) Middl (plus 20 mm for silicone plug and 5 mm for interfaces) Middl (plus 20 mm for silicone plug and 5 mm for interfaces) Middl (plus 20 mm for silicone plug and 5 mm for interfaces) Middl (plus 20 mm for silicone plug and 5 mm for interfaces) Middl (plus 20 mm for silicone plug and 5 mm for interfaces) Standard Equipment Standard Stainless steel grids, electropolished Entry port right, 80 mm, with stopper High-performance air fan, speed adjustable in 10 % steps with monitoring function of fan speed and automatic speed adjustment Works calibration certificate (measuring point chamber centre) Works calibration certificate (measuring point chamber centre) Electronic microprocessor temperature controller with Pt100 and auto-diagnostic system Temperature sensors Pt100 Class A in 4-wire circuit for uninterrupted operation on failure of one Pt100 with warning indication Temperature range with humidity control Emperature sensors Pt100 Class A in 4-wire circuit for uninterrupted operation on failure of one Pt100 with warning indication Temperature change atter in heating operation (acc. to IEC 60068-3-5) -40 °C to +180 °C measured at an ambient Emperature change atter in heating operation (acc. to IEC 60068-3-5) -40 °C to +180 °C measured at an ambient Emperature change atter in cooling operation (acc. to IEC 60068-3-5) -180 °C to +180 °C measured at an ambient Emperature change atter in cooling operation (acc. to IEC 60068-3-5) -180 °C to +180 °C measured at an ambient Emperature wariation in time acc. to DIN 12880-2007-05 (setpoint dependent of min. temperature		Depth	(C)	mm	59	97
Max. loading of chamber Mg 100		Support ribs for stainless steel grids		number	(5
Extured stainless Width (plus 20 mm for silicone plug and 5 mm for interfaces) (E) mm 1730		Max. loading per grid		kg	2	5
Height (E) mm 1730 Depth (without door handle), depth of door handle 50 mm (F) mm 1100 Touckable castors for ease of transport Standard equipment Stainless steel grids, electropolished number 1 Entry port right, 80 mm, with stopper High-performance air fan, speed adjustable in 10 % steps with monitoring function of fan speed and automatic speed adjustment Works calibration certificate (measuring point chamber centre) Works calibration certificate (measuring point chamber centre) Temperature Electronic microprocessor temperature controller with Pt100 and auto-diagnostic system Temperature sensors Pt100 Class A in 4-wire circuit for uninterrupted operation on failure of one Pt100 with warning indication Temperature range with humidity control Temperature range without humidity control Setting accuracy Cc 42 to 1999. 0.17 / 10 190. 0.5 Temperature change rate in heating operation (acc. to IEC 60068-3-5) -40 °C to +180 °C measured at an ambient temperature of 22 °C Temperature change rate in cooling operation (acc. to IEC 60068-3-5) +180 °C to -40 °C measured at an ambient temperature of 22 °C Temperature variation in time acc. to DIN 12880-2007-05 (setpoint dependent of min. temperature up to +150 °C and humidity -20 %) Temperature variation in time acc. to DIN 12880-2007-05 (setpoint dependent of min. temperature up to +150 °C and humidity -20 %) Temperature variation in time acc. to DIN 12880-2007-05 (setpoint dependent of min. temperature up to +150 °C and humidity -20 %) Temperature variation in time acc. to DIN 12880-2007-05 (setpoint dependent of min. temperature up to +150 °C and humidity -20 %) Temperature variation in time acc. to DIN 12880-2007-05 (setpoint dependent of min. temperature up to +150 °C and humidity -20 %) Temperature uniformity in chamber (setpoint dependent) K ± 0.5 2 Temperature uniformity in chamber (setpoint dependent) Active microprocessor control for humiditying and dehumiditying (10 - 98 % rh) incl. digital indication and auto-diagnostic system ensures		Max. loading of chamber		kg	10	00
Depth (without door handle), depth of door handle 50 mm (F) mm 1100 Fully insulated heated stainless steel door Lockable castors for ease of transport Standard equipment Staindard equipment Entry port right, 80 mm, with stopper High-performance air fan, speed adjustable in 10 % steps with monitoring function of fan speed and automatic speed adjustment Works calibration certificate (measuring point chamber centre) Works calibration certificate (measuring point chamber centre) Works calibration certificate (measuring point chamber centre) Electronic microprocessor temperature controller with Pt100 and auto-diagnostic system Temperature sensors Pt100 Class A in 4-wire circuit for uninterrupted operation on failure of one Pt100 with warning indication Temperature range with humidity control Temperature range without humidity control Setting accuracy Temperature change rate in heating operation (acc. to IEC 60068-3-5) -40 °C to +180 °C measured at an ambient temperature of 20 °C Temperature change rate in cooling operation (acc. to IEC 60068-3-5) +180 °C to -40 °C measured at an ambient temperature of 22 °C Temperature variation in time acc. to DIN 12880:2007-05 (setpoint dependent of min. temperature up to +150 °C and kind thumidity 20 %) Temperature uniformity in chamber (setpoint dependent) Active microprocessor control for humidifying and dehumidifying (10 - 98 % rh) incl. digital indication and autodiagnostic system ensures apid reaching of set humidity and very short recovery times, humidity supply with water (only for deminealised water with a conductivity of 5 to 10 µS/cm and a Pt value between 5 and 7; from an external tank) by self-priming pump Humidity Scilide for each 2 x 10 It lanks for water (only for demineralised water with a conductivity of 5 to 10 µS/cm and a Pt value between 5 and 7; from an external tank) by self-priming pump		Width (plus 20 mm for silicone plug and 5 mm for interfaces)	(D)	mm	89	98
Fully insulated heated stainless steel door Lockable castors for ease of transport Stainless steel grids, electropolished equipment Entry port right, 80 mm, with stopper High-performance air fan, speed adjustable in 10 % steps with monitoring function of fan speed and automatic speed adjustment Works calibration certificate (measuring point chamber centre) Works calibration certificate (measuring point chamber centre) Electronic microprocessor temperature controller with Pt100 and auto-diagnostic system Temperature sensors Pt100 Class A in 4-wire circuit for uninterrupted operation on failure of one Pt100 with warning indication Temperature range with humidity control C	steel exterior	Height	(E)	mm	17	30
Lockable castors for ease of transport Standard equipment Stainless steel grids, electropolished entry port right, 80 mm, with stopper High-performance air fan, speed adjustable in 10 % steps with monitoring function of fan speed and automatic speed adjustment Works calibration certificate (measuring point chamber centre) Works calibration certificate (measuring point chamber centre) **Electronic microprocessor temperature controller with Pt100 and auto-diagnostic system Temperature sensors Pt100 Class A in 4-wire circuit for uninterrupted operation on failure of one Pt100 with warning indication Temperature range with humidity control **C***		Depth (without door handle), depth of door handle 50 mm	(F)	mm	11	00
Stainless steel grids, electropolished Entry port right, 80 mm, with stopper High-performance air fan, speed adjustable in 10 % steps with monitoring function of fan speed and automatic speed adjustment Works calibration certificate (measuring point chamber centre) Works calibration certificate (measuring point chamber centre) Temperature Electronic microprocessor temperature controller with Pt100 and auto-diagnostic system Temperature sensors Pt100 Class A in 4-wire circuit for uninterrupted operation on failure of one Pt100 with warning indication Temperature range with humidity control Temperature range without humidity control Setting accuracy Cc 42 to +190 to +95 Temperature change rate in heating operation (acc. to IEC 60068-3-5) -40 °C to +180 °C measured at an ambient temperature of 22 °C Temperature of 22 °C Temperature change rate in cooling operation (acc. to IEC 60068-3-5) +180 °C to -40 °C measured at an ambient temperature variation in time acc. to DIN 12880:2007-05 (setpoint dependent of min. temperature up to +150 °C and humidity > 20 %) Temperature uniformity in chamber (setpoint dependent) Capacitive humidity sensor Active microprocessor control for humidifying and dehumidifying (10 - 98 % rh) incl. digital indication and auto-diagnostic system ensures rapid reaching of set humidity and very short recovery times; humidity supply with water only for demineralised water with a conductivity of 5 to 10 μS/cm and a PM value between 5 and 7; from an external tank) by self-priming pump Humidity stability in time Telescopic slide for each 2 x 10 1 tanks for water (only for demineralised water with a conductivity of 5 to 10 μS/cm and a PM value between 5 and 7; from an external tank) by self-priming pump		Fully insulated heated stainless steel door				
Entry port right, 80 mm, with stopper High-performance air fan, speed adjustable in 10 % steps with monitoring function of fan speed and automatic speed adjustment Works calibration certificate (measuring point chamber centre) Works calibration certificate (measuring point chamber centre) Electronic microprocessor temperature controller with Pt100 and auto-diagnostic system Temperature sensors Pt100 Class A in 4-wire circuit for uninterrupted operation on failure of one Pt100 with warning indication Temperature range with humidity control Temperature range without humidity control Setting accuracy C 42 to 99,9: 0.1 / to 190: 0.5 Temperature change rate in heating operation (acc. to IEC 60068-3-5) -40 °C to +180 °C measured at an ambient temperature of 22 °C Temperature change rate in cooling operation (acc. to IEC 60068-3-5) +180 °C to -40 °C measured at an ambient temperature of 22 °C Temperature variation in time acc. to DIN 12880:2007-05 (setpoint dependent of min. temperature up to +150 °C and humidity > 20 %) Temperature uniformity in chamber (setpoint dependent) C apactive humidity sensor Active microprocessor control for humidifying and dehumidifying (10 - 98 % rh) incl. digital indication and autodiagnostic system ensures rapid reaching of set humidity and very short recovery times, humidity supply with water (only for demineralised water with a conductivity of 5 to 10 μS/cm and a PH value between 5 and 7; from an external tank) by self-priming pump Humidity stability in time Telescopic slide for each 2 x 10 1 tanks for water (only for demineralised water with a conductivity of 5 to 10 μS/cm and a PH value between 5 and 7; from an external tank by self-priming pump		Lockable castors for ease of transport				
High-performance air fan, speed adjustable in 10 % steps with monitoring function of fan speed and automatic speed adjustment Works calibration certificate (measuring point chamber centre) Works calibration certificate (measuring point chamber centre) Electronic microprocessor temperature controller with Pt100 and auto-diagnostic system Temperature sensors Pt100 Class A in 4-wire circuit for uninterrupted operation on failure of one Pt100 with warning indication Temperature range with humidity control Temperature range without humidity control Setting accuracy C -20 and +160 430 °C and 60 % - mh double Temperature sensors Pt100 Class A in 4-wire circuit for uninterrupted operation on failure of one Pt100 with warning indication Temperature range with humidity control C -42 to +190 Setting accuracy C -42 to +190 Setting accuracy Temperature change rate in heating operation (acc. to IEC 60068-3-5) -40 °C to +180 °C measured at an ambient Emperature change rate in cooling operation (acc. to IEC 60068-3-5) +180 °C to -40 °C measured at an ambient Emperature variation in time acc. to DIN 12880:2007-05 (setpoint dependent of min. temperature up to +150 °C and humidity > 20 %) Temperature uniformity in chamber (setpoint dependent) K ± 0.2 0.5 Humidity Capacitive humidity sensor Active microprocessor control for humidifying and dehumidifying (10 - 98 % h) incl. digital indication and autodiagnostic system ensures rapid reaching of set humidity avery short recovery times; humidity supply with water (only for demineralises water with a conductivity of 5 to 10 µS/cm and a pH value between 5 and 7; from an external tank) by self-priming pump Humidity stability in time Telescopic slide for each 2 x 10 I tanks for water (only for demineralised water with a conductivity of 5 to 10 µS/cm and a pH value between 5 and 7; from an external tank by self-priming pump	Standard	Stainless steel grids, electropolished		number	1	
adjustment Works calibration certificate (measuring point chamber centre) Works calibration certificate (measuring point chamber centre) Electronic microprocessor temperature controller with Pt100 and auto-diagnostic system Temperature sensors Pt100 Class A in 4-wire circuit for uninterrupted operation on failure of one Pt100 with warning indication Temperature range with humidity control C +10 to +95 Temperature range without humidity control Setting accuracy C -42 to +190 Setting accuracy Temperature change rate in heating operation (acc. to IEC 60068-3-5) -40 °C to +180 °C measured at an ambient temperature of 22 °C Temperature change rate in cooling operation (acc. to IEC 60068-3-5) +180 °C to -40 °C measured at an ambient temperature of 22 °C Temperature variation in time acc. to DIN 12880:2007-05 (setpoint dependent of min. temperature up to +150 °C and humidity > 20 %) Temperature uniformity in chamber (setpoint dependent) C apacitive humidity sensor Active microprocessor control for humidifying and dehumidifying (10 - 98 % rh) incl. digital indication and auto-diagnostic system ensures rapid reaching of set humidity and very short recovery times, humidity supply with water (only for demineralised water with a conductivity of 5 to 10 µS/cm and a pH value between 5 and 7; from an external tank) by self-priming pump Humidity stability in time Telescopic slide for each 2 x 10 I tanks for water (only for demineralised water with a conductivity of 5 to 10 µS/cm and a pH value between 5 to 10 µS/cm and	equipment	Entry port right, 80 mm, with stopper				
Works calibration certificate (measuring point chamber centre) Electronic microprocessor temperature controller with Pt100 and auto-diagnostic system Emperature sensors Pt100 Class A in 4-wire circuit for uninterrupted operation on failure of one Pt100 with warning indication Temperature range with humidity control Temperature range without humidity control Setting accuracy C 42 to +190 Setting accuracy C 42 to 99,9: 0.1 / to 190: 0.5 Temperature change rate in heating operation (acc. to IEC 60068-3-5) -40 °C to +180 °C measured at an ambient temperature of 22 °C Temperature change rate in cooling operation (acc. to IEC 60068-3-5) +180 °C to -40 °C measured at an ambient temperature of 22 °C Temperature variation in time acc. to DIN 12880:2007-05 (setpoint dependent of min. temperature up to +150 °C and humidity > 20 %) Temperature uniformity in chamber (setpoint dependent) C apacitive humidity sensor Active microprocessor control for humidifying and dehumidifying (10 - 98 % rh) incl. digital indication and autodiagnostic system ensures rapid reaching of set humidity and very short recovery times; humidity supply with water (only for demineralised water with a conductivity of 5 to 10 µS/cm and a pH value between 5 and 7; from an external tank) by self-priming pump Humidity stability in time Telescopic slide for each 2 x 10 I tanks for water (only for demineralised water with a conductivity of 5 to 10 µS/cm and a pH value between 5 to 10 µS/cm and a pH value between 5 to 10 µS/cm and a pH value between 5 to 10 µS/cm and a pH value between 5 to 10 µS/cm and a pH value between 5 to 10 µS/cm and a pH value between 5 to 10 µS/cm and a pH value between 5 to 10 µS/cm and a pH value between 5 to 10 µS/cm and a pH value between 5 to 10 µS/cm and a pH value between 5 to 10 µS/cm and a pH value between 5 to 10 µS/cm and a pH value between 5 to 10 µS/cm and a pH value between 5 to 10 µS/cm and a pH value between 5 to 10 µS/cm and a pH value between 5 to 10 µS/cm and a pH value between 5 to 10 µS/cm and a pH						
Works calibration certificate (measuring point chamber centre) and 60 % rh		Works calibration certificate (measuring point chamber centre)		°C	-20 and	d +160
Temperature sensors Pt100 Class A in 4-wire circuit for uninterrupted operation on failure of one Pt100 with warning indication Temperature range with humidity control Temperature range without humidity control Setting accuracy C -42 to +190 Setting accuracy C -42 to 99,9: 0.1 / to 190: 0.5 Temperature change rate in heating operation (acc. to IEC 60068-3-5) -40 °C to +180 °C measured at an ambient temperature of 22 °C Temperature change rate in cooling operation (acc. to IEC 60068-3-5) +180 °C to -40 °C measured at an ambient temperature of 22 °C Temperature variation in time acc. to DIN 12880:2007-05 (setpoint dependent of min. temperature up to +150 °C and humidity > 20 %) Temperature uniformity in chamber (setpoint dependent) C apacitive humidity sensor Active microprocessor control for humidifying and dehumidifying (10 - 98 % rh) incl. digital indication and autodiagnostic system ensures rapid reaching of set humidity and very short recovery times; humidity supply with water (only for demineralised water with a conductivity of 5 to 10 μS/cm and a pH value between 5 and 7; from an external tank) by self-priming pump Humidity stability in time Telescopic slide for each 2 x 10 l tanks for water (only for demineralised water with a conductivity of 5 to 10 μS/cm and		Works calibration certificate (measuring point chamber centre)			and 60 %	-
indication Temperature range with humidity control Temperature range without humidity control Setting accuracy Temperature change rate in heating operation (acc. to IEC 60068-3-5) -40 °C to +180 °C measured at an ambient temperature of 22 °C Temperature change rate in cooling operation (acc. to IEC 60068-3-5) +180 °C to -40 °C measured at an ambient temperature of 22 °C Temperature variation in time acc. to DIN 12880:2007-05 (setpoint dependent of min. temperature up to +150 °C and humidity > 20 %) Temperature uniformity in chamber (setpoint dependent) Capacitive humidity sensor Active microprocessor control for humidifying and dehumidifying (10 - 98 % rh) incl. digital indication and autodiagnostic system ensures rapid reaching of set humidity and very short recovery times; humidity supply with water (only for demineralised water with a conductivity of 5 to 10 μS/cm and a pH value between 5 and 7; from an external tank) by self-priming pump Humidity stability in time Telescopic slide for each 2 x 10 l tanks for water (only for demineralised water with a conductivity of 5 to 10 μS/cm and	Temperature	Electronic microprocessor temperature controller with Pt100 and auto-diagnostic system				
Temperature range without humidity control Setting accuracy Temperature change rate in heating operation (acc. to IEC 60068-3-5) -40 °C to +180 °C measured at an ambient temperature of 22 °C Temperature change rate in cooling operation (acc. to IEC 60068-3-5) -40 °C to +180 °C measured at an ambient temperature of 22 °C Temperature change rate in cooling operation (acc. to IEC 60068-3-5) +180 °C to -40 °C measured at an ambient temperature of 22 °C Temperature variation in time acc. to DIN 12880:2007-05 (setpoint dependent of min. temperature up to +150 °C and humidity > 20 %) Temperature uniformity in chamber (setpoint dependent) K ± 0.2 0.5 Active microprocessor control for humidifying and dehumidifying (10 - 98 % rh) incl. digital indication and autodiagnostic system ensures rapid reaching of set humidity and very short recovery times; humidity supply with water (only for demineralised water with a conductivity of 5 to 10 μS/cm and a pH value between 5 and 7; from an external tank) by self-priming pump Humidity stability in time % rh ± 1 3 - Telescopic slide for each 2 x 10 l tanks for water (only for demineralised water with a conductivity of 5 to 10 μS/cm and					dou	ıble
Setting accuracy C -42 to 99,9: 0.1 / to 190: 0.5 Temperature change rate in heating operation (acc. to IEC 60068-3-5) -40 °C to +180 °C measured at an ambient temperature of 22 °C Temperature change rate in cooling operation (acc. to IEC 60068-3-5) +180 °C to -40 °C measured at an ambient temperature of 22 °C Temperature variation in time acc. to DIN 12880:2007-05 (setpoint dependent of min. temperature up to +150 °C and humidity > 20 %) Temperature uniformity in chamber (setpoint dependent) K ± 0.2 0.5 Active microprocessor control for humidifying and dehumidifying (10 - 98 % rh) incl. digital indication and autodiagnostic system ensures rapid reaching of set humidity and very short recovery times; humidity supply with water (only for demineralised water with a conductivity of 5 to 10 μS/cm and a pH value between 5 and 7; from an external tank) by self-priming pump Humidity stability in time % rh ± 1 3 - Telescopic slide for each 2 x 10 l tanks for water (only for demineralised water with a conductivity of 5 to 10 μS/cm and		Temperature range with humidity control		°C		-
Temperature change rate in heating operation (acc. to IEC 60068-3-5) -40 °C to +180 °C measured at an ambient temperature of 22 °C Temperature change rate in cooling operation (acc. to IEC 60068-3-5) +180 °C to -40 °C measured at an ambient temperature of 22 °C Temperature variation in time acc. to DIN 12880:2007-05 (setpoint dependent of min. temperature up to +150 °C and humidity > 20 %) Temperature uniformity in chamber (setpoint dependent) K ± 0.2 0.5 Temperature uniformity in chamber (setpoint dependent) K ± 0.5 2 Humidity Capacitive humidity sensor Active microprocessor control for humidifying and dehumidifying (10 - 98 % rh) incl. digital indication and autodiagnostic system ensures rapid reaching of set humidity and very short recovery times; humidity supply with water (only for demineralised water with a conductivity of 5 to 10 μS/cm and a pH value between 5 and 7; from an external tank) by self-priming pump Humidity stability in time % rh ± 1 3 - Telescopic slide for each 2 x 10 l tanks for water (only for demineralised water with a conductivity of 5 to 10 μS/cm and		Temperature range without humidity control		°C	-42 to	+190
temperature of 22 °C Temperature change rate in cooling operation (acc. to IEC 60068-3-5) +180 °C to -40 °C measured at an ambient temperature of 22 °C Temperature variation in time acc. to DIN 12880:2007-05 (setpoint dependent of min. temperature up to +150 °C and humidity > 20 %) Temperature uniformity in chamber (setpoint dependent) K ± 0.2 0.5 Temperature uniformity in chamber (setpoint dependent) K ± 0.5 2 Humidity Capacitive humidity sensor Active microprocessor control for humidifying and dehumidifying (10 - 98 % rh) incl. digital indication and autodiagnostic system ensures rapid reaching of set humidity and very short recovery times; humidity supply with water (only for demineralised water with a conductivity of 5 to 10 μS/cm and a pH value between 5 and 7; from an external tank) by self-priming pump Humidity stability in time % rh ± 1 3 Telescopic slide for each 2 x 10 l tanks for water (only for demineralised water with a conductivity of 5 to 10 μS/cm and		Setting accuracy		°C		
temperature of 22 °C Temperature variation in time acc. to DIN 12880:2007-05 (setpoint dependent of min. temperature up to +150 °C and humidity > 20 %) Temperature uniformity in chamber (setpoint dependent) K ± 0.2 0.5 Temperature uniformity in chamber (setpoint dependent) K ± 0.5 2 Humidity Capacitive humidity sensor Active microprocessor control for humidifying and dehumidifying (10 - 98 % rh) incl. digital indication and autodiagnostic system ensures rapid reaching of set humidity and very short recovery times; humidity supply with water (only for demineralised water with a conductivity of 5 to 10 μS/cm and a pH value between 5 and 7; from an external tank) by self-priming pump Humidity stability in time % rh ± 1 3 Telescopic slide for each 2 x 10 l tanks for water (only for demineralised water with a conductivity of 5 to 10 μS/cm and		Temperature change rate in heating operation (acc. to IEC 60068-3-5) -40 °C to +180 °C measured at an ambient temperature of 22 °C		°C	10 K /	minute
humidity > 20 %) Temperature uniformity in chamber (setpoint dependent) K ±0.2 0.5 Humidity Capacitive humidity sensor Active microprocessor control for humidifying and dehumidifying (10 - 98 % rh) incl. digital indication and autodiagnostic system ensures rapid reaching of set humidity and very short recovery times; humidity supply with water (only for demineralised water with a conductivity of 5 to 10 μS/cm and a pH value between 5 and 7; from an external tank) by self-priming pump Humidity stability in time % rh ±1 3 Telescopic slide for each 2 x 10 l tanks for water (only for demineralised water with a conductivity of 5 to 10 μS/cm and				°C	3 K / r	ninute
Capacitive humidity sensor Active microprocessor control for humidifying and dehumidifying (10 - 98 % rh) incl. digital indication and autodiagnostic system ensures rapid reaching of set humidity and very short recovery times; humidity supply with water (only for demineralised water with a conductivity of 5 to 10 μS/cm and a pH value between 5 and 7; from an external tank) by self-priming pump Humidity stability in time % rh ± 1 3 Telescopic slide for each 2 x 10 l tanks for water (only for demineralised water with a conductivity of 5 to 10 μS/cm and		humidity > 20 %)				
Active microprocessor control for humidifying and dehumidifying (10 - 98 % rh) incl. digital indication and autodiagnostic system ensures rapid reaching of set humidity and very short recovery times; humidity supply with water (only for demineralised water with a conductivity of 5 to 10 µS/cm and a pH value between 5 and 7; from an external tank) by self-priming pump Humidity stability in time % rh ± 1 3 Telescopic slide for each 2 x 10 l tanks for water (only for demineralised water with a conductivity of 5 to 10 µS/cm and		Temperature uniformity in chamber (setpoint dependent)		K	± 0.5	5 2
diagnostic system ensures rapid reaching of set humidity and very short recovery times; humidity supply with water (only for demineralised water with a conductivity of 5 to 10 µS/cm and a pH value between 5 and 7; from an external tank) by self-priming pump Humidity stability in time % rh ± 1 3 Telescopic slide for each 2 x 10 l tanks for water (only for demineralised water with a conductivity of 5 to 10 µS/cm and	Humidity	Capacitive humidity sensor			•	-
Telescopic slide for each 2 x 10 l tanks for water (only for demineralised water with a conductivity of 5 to 10 μS/cm and		diagnostic system ensures rapid reaching of set humidity and very short recovery times; humidity supply with water (only for demineralised water with a conductivity of 5 to 10 μS/cm and a pH value between 5 and 7; from an external			•	-
		Humidity stability in time		% rh	±13	-
E E E E E E E E E E E E E E E E E E E		Telescopic slide for each 2 x 10 l tanks for water (only for demineralised water with a conductivity of 5 to 10 μ S/cm and a pH value between 5 and 7) as well as 2 x 10 l tanks as condensate collector			•	-

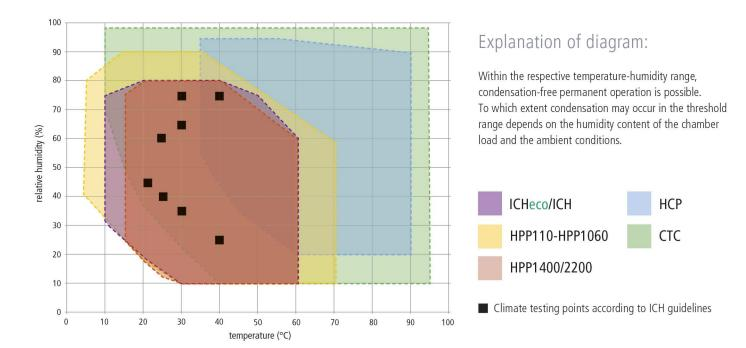
Model sizes/Descrip	tion		CTC256	TTC256
Control technology	Timer with residual running time: max. 40 ramps (each 1 min. up to 999 h) programmable through controller or MEMoryCard XL; programming via PC and free-of-charge software: unlimited number of ramps			•
	Real-time/weekly programmer with group function (e.g. Monday – Friday)			
	Calibration (no separate PC required), Temperature: 3-point calibration on controller			
	Calibration (no separate PC required), humidity: 2-point calibration at 20 % and 90 % rh		•	-
	Setting of language for dialogue and display DE / EN / ES / FR / IT			
	Microprocessor temperature monitor acting as over- and undertemperature protection (protection class 3.3), with Pt100 incorporating fault diagnostics with visual and acoustic alarm)
	Temperature monitoring band automatically linked to the setpoint (ASF)			D
	Monitor relay for reliable heating cut-off in case of fault)
	Mechanical temperature limiter (TB)			
Communication	Internal log memory 1024 kB as ring memory for all setpoints, actual values, errors, settings with real-time and date; capacity approx. 3 months (CTC) resp. 6 months (TTC) at 1 min. intervals			•
	Parallel printer interface for printing logging files, suitable for all PCL3- compatible ink jet printers (USB available via converter, see accessories)			
	"Celsius" software for control and documentation of temperature and relative humidity (CTC)			
Refrigeration	High-performance twin compressor (refrigerant R449A) with adjustable speed condenser fan and electronically controlled refrigerant injection			•
	Large-area stainless steel evaporator)
Light	Halogen interior lighting 2 x 25 W			•
Further data	Acoustic and optical alarm: Door-open			
	Acoustic and optical alarm: Empty water tank		•	_
	Acoustic and optical alarm: Over- and undertemperature			
	Acoustic and optical alarm: Underhumidity		•	_
	Electrical load at 400 V, 3 ph N, 50 Hz	approx. W	70	00
Packing data	Net weight	approx. kg	33	37
.	Gross weight	approx. kg	46	53
	Width	approx. mm	10	20
	Height	approx. mm	19	10
	Depth	approx. mm	13	10
Order No. Climatic	Test Chamber – Temperature Test Chamber		CTC256	TTC25

Options	CTC256	TTC256
Works calibration certificate for one (freely selectable) temperature value according to customer specification	-	D00109
Works calibration certificate for one (freely selectable) temperature and humidity value according to customer specification	D00105	-
Door hinged on the left	I	38
Full-sight glass door (5-layer insulating glazing), heated	I	30
Entry port, left, 80 mm, with stopper		- 0
Start-up of CTC and TTC chambers and brief training (GER, AT, CH only) through Memmert service not subject to discount	I	(9
Interface Ethernet instead of USB including software	V	V4
RS232 interface instead of USB	V	V6
Computer interface RS485 (for networking a max. of 16 ovens) instead of RS232	١	/2
Flexible Pt100 for positioning in chamber or in load with socket, 4-pin, according to NAMUR NE 28, for external temperature recording (load temperature) max. 3 sensors	ŀ	14
Potential-free contact (24 V/2 A) with socket, according to NAMUR NE 28 for external monitoring (indicates when setpoint is reached)	I	15
Potential-free contact (24 V/2 A) with socket, according to NAMUR NE 28 for combination error message (e.g. supply failure, sensor fault, fuse)	ŀ	16
Potential-free contact (24 V/2 A) with socket, according to NAMUR NE 28, triple, for signal generation, controlled by programme segment for a total of 3 freely selected functions to be activated (e.g. acoustic and visual signals, exhaust motors, fans, stirrers etc.)	ŀ	1 7
MobileALERT, notification by SMS in case of any error or alarm of the device. Requires option H6	(3

Accessories	CTC256	TTC256
Additional stainless steel grid, electropolished	E20	591
External control and logging package consisting of mini-Notebook and software "Celsius", pre-configurated, and lateral swivel arm	B04	410
USB connection cable for computer interface	E03	643
Temperature profile write/read unit for programming via PC, for writing to and reading from the chip card, up to 40 ramps	E05	284
Additional chip card, blank, formatted (32 kB MEMoryCard XL for a maximum of 40 ramps)	E04	004
Oven-linked authorisation card (User-ID-Card) prevents undesired manipulation by unauthorised third parties. When reordering please specify serial number	E04	159
Software conforming to FDA "Celsius FDA Edition". Meets the requirements for the use of electronically stored data sets and electronic signatures as laid down in Regulation 21 CFR Part 11 of the US Food and Drug Administration (FDA). Base licence for the control of one unit	E05	019
Integration of additional units (up to max.15 units) into an already existent FDA-software licence (E05019)	FDA	AQ4
IQ check list with device-specific works test data as support for validation by customer	D00	103
OQ check list with device-specific works test data for one free-selectable temperature value, incl. temperature distribution survey at Memmert for 27 measuring points to DIN 12880:2007-05 as support for validation by customer. Price for validation at customer site on demand (GER, AT, CH only)	D00	104

According	CICAEC	TTC256
Accessories OQ check list with device-specific works test data for one free-selectable humidity and temperature value, incl. temperature distribution survey at Memmert for	CTC256	
OQ check list with device-specific works test data for one free-selectable humidity and temperature value, incl. temperature distribution survey at Memmert for 27 measuring points to DIN 12880:2007-05 as support for validation by customer. Price for validation at customer site on demand (GER, AT, CH only) External measuring instrument with sensors for daylight and UV-light, with additional measuring head for temperature and humidity. Product information on demand	D00144	-
demand	B04714	-

DECISION AID FOR PRODUCTS WITH HUMIDITY CONTROL



Model selection

- Wiodel Sciection					
Model size in litres (= dm³)	ICHeco/ICH	Н	PP	НСР	СТС
56				HCP50	
107			9 9 9 8 8	HCP105	
108	ICH110eco/ICH110	HPP110		9 9 9 9	
156			8 8 8 8	HCP150	
241				HCP240	
256	ICH260eco/ICH260	HPP260	8 9 9 9 8	9 9 9 9	CTC256
384		HPP410	8 8 8	5 5 6 6	
749	ICH750eco/ICH750	HPP750	9 6 8 8 8	9 8 8 8 8	
1060		HPP1060		9 9 9 9 9	
1360			HPP1400		
2140			HPP2200		
Temp. with hum.	+10 to +60 °C	5² to +70 °C	15³ to +60 °C	7¹ to +90 °C	+10 to +95 °C
Temp. w/o hum.	-10 to +60 °C	02 to +70 °C	15³ to +60 °C	7¹ to +90 °C	-42 to +190 °C
Humidity range	10 to 80 % rh	10 to 90 % rh	10 to 80 % rh	20 to 95 % rh	10 to 98 % rh
Ambient conditions	+19 to +25 °C, max 50 % rh according to Memmert works standard				I

¹ above ambient temperature

Important notes concerning working ranges

If the temperature-humidity values exceed the specific limits (working range), the superheated steam introduced will immediately condense at the coldest point in the appliance, due to the dew point.

If the temperature-humidity values fall below the specific limits (working range), the effective range is heavily dependent on the humidity content of the chamber load.

The higher the humidity content of the chamber load, the more steam is generated inside the chamber. This may influence the maintenance of the constant humidity. If you need constant stable operation at the edges or the chamber load is very humid, we recommend dehumidifying with compressed air. We also have other technical solutions for special needs that guarantee stable operation. Send us your inquiry!

To support you in choosing the right appliance, the Memmert TechLab MPTC is always available for tests under realistic conditions. Your customer service representative will gladly establish contact.

² at least 20 °C below ambient temperature

³ at least 10 °C below ambient temperature

MODEL VARIANTS

SingleDISPLAY ControlCOCKPIT with one TFT display	TwinDISPLAY ControlCOCKPIT with two TFT displays
AVAILABLE APPLIANCES UN/UNm / UF/UFm / IN/INm / IF/IFm / IFbw / SN / SF / IPP / IPS	AVAILABLE APPLIANCES UNplus/UNmplus / UFplus/UFmplus / UF TS / UNpa INplus/INmplus / IFplus/IFmplus / SNplus / SFplus / VO ICOmed / IPPplus / ICPeco / ICP / HPP / ICHeco / ICH / HCP
One high-resolution TFT colour display with touch-sensitive buttons for selection of functions	Two high-resolution TFT colour displays with touch-sensitive buttons for selection of functions
Available parameters on the ControlCOCKPIT: Temperature (Celsius or Fahrenheit), fan speed, exhaust air flap position, programme time	Available parameters on the ControlCOCKPIT: Temperature (Celsius or Fahrenheit), fan speed, exhaust air flap position, programme time, relative humidity, illumination, CO ₂
One temperature sensor Pt100 DIN class A in a 4-wire circuit	Two Pt100 sensors DIN class A in a 4-wire circuit for mutual monitoring, taking over functions in case of an error
	HeatBALANCE function for application specific adjustment of heat output distribution (balance) between the upper and lower heating groups in an adjustment range between -50 % and +50 % (not valid for models 30, HPP110, IPP110plus, ICP, ICH)
AtmoCONTROL software for reading out, managing and organising the data logger via Ethernet interface (temporary trial version can be downloaded). USB stick with AtmoCONTROL software available as accessory (on demand)	AtmoCONTROL software on a USB stick for programming, managing and transferring programmes via Ethernet interface or USB port
	ControlCOCKPIT with USB port for uploading programmes, reading out protocol logs, activating the User-ID function
	Displaying of already logged protocol data on the ControlCOCKPIT (max 10,000 values correspond to approx. 1 week)
Ethernet interface on the rear of the appliance for reading out the protocol log and for online logging	Ethernet interface on the rear of the appliance for reading out the protocol log and for uploading programmes and for online logging
Double overtemperature protection: Electronic temperature monitoring with freely adjustable monitoring temperature, for models U, I, S with option A6 TWW/TWB (protection class 3.1 or 2), mechanical temperature limiter TB acc. to DIN 12880	Multiple overtemperature protection: Electronic temperature monitoring TWW/TWB (protection class 3.1 or 2 resp. 3.3 for units with active cooling) and mechanical temperature limiter TB (protection class 1) acc. to DIN 12880, AutoSAFETY automatically adjusts to the set value within a freely adjustable tolerance range. Setting individual MIN / MAX values for over/undertemperature and also for all other parameters such as relative humidity, CO ₂
PID microprocessor control with i	ntegrated auto-diagnostic system
Structured stainless steel housing, scratch-resist	ant, robust and durable; rear of zinc-plated steel

High-temperature connectors on the rear of the appliance for single-phase power connection according to country specific systems and IEC standards

Internal data logger with a storage capacity of at least 10 years

German, English, French, Spanish, Polish, Czech, Hungarian language settings available on the ControlCOCKPIT

Digital backwards counter with target time setting, adjustable from 1 minute to 99 days

The SetpointWAIT function guarantees that the process time does not start until the set temperature is reached at all measuring points – optional for temperature values recorded by the freely positionable Pt100 sensors inside the chamber

> Adjustment of three calibration values for temperature and additional appliance specific parameters directly at the ControlCOCKPIT

SOFTWARE AtmoCONTROL

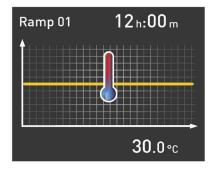
AtmoCONTROL

The innovative control and logging software

Parameters such as temperature and humidity as well as the process time can be set directly at the ControlCOCKPIT. Ramp programming is done via the control and logging software AtmoCONTROL, which features a completely new software design.

Drag, drop & go!

Numerical and graphic programming of complex processes is a thing of the past. Today, programming is done via AtmoCONTROL by means of the mouse or touchpad on your notebook. Even the most complex ramp programmes are created within minutes. Simply drag & drop the graphical symbols for the desired parameters to the input field and change the values according to your wishes with a mouse click.



Programme functions for appliances with SingleDISPLAY and TwinDISPLAY

- · Reading out, managing and organising the data logger
- Saving the log memory in various formats
- Online monitoring of up to 32 connected appliances
- Optical alarms when the alarm limits individually set at the ControlCOCKPIT are exceeded
- Automatic alarm to one or several e-mail addresses

Additional functions for appliances with TwinDISPLAY

- Intuitive programming and archiving of ramps and programme sequences
- Synchronous visualisation of the created programme sequence during programming
- Application-specific repeat functions (loops) can be inserted within a temperature control programme in any place
- Simple creation of repeating weekly programmes
- Programming, managing and transferring programmes via Ethernet interface or USB port



myAtmoSAFE: CUSTOMER-SPECIFIC SOLUTIONS



Customisation department

Memmert myAtmoSAFE meets any specific customer demand.

The customisation department adapts standard appliances to special needs. Their solutions are economic as well as technologically advanced and customers profit from the full guarantee period. Some customer-specific development projects, such as special model sizes 400, 1400 and 2200 of the HPP even made their way into the standard product range.

If users want to make sure they chose the right appliance offering the right suit of parameters and functions, they can have their application tested in advance in the Memmert MPTC Test Centre.

Customer-specific adjustment of standard models:

- Feed-throughs and ducts
- Special fittings for special applications (e.g. weighing equipment)
- Limiting temperatures in the heating and cooling range
- Air exchange rates
- Relative humidity
- (Wall) Frames

- Telescopic trays
- Heavy duty appliances, heavy duty bottom grids
- Special bases, stacking frames
- Central or integrated water supply
- Special model sizes
- Appliances for integration in the production lines

24 HOURS AT YOUR SERVICE

www.memmert.com

Here you can find the latest news concerning our company and products, as well as detailed descriptions of every single product. Additional information on the technologies used will support your sales arguments. In addition to this, data sheets, certificates, operating instructions and brochures are available for download. Service notifications can be submitted to our service team using the corresponding form.

Dedicated login area for our trading partners

- Technical information:
 - Service instructions, software download, wiring diagrams, maintenance schedules etc.
- Marketing/sales information:
 - Press releases, product photos, image photos, videos, order form for advertising material etc.
- Download of price list and spare parts price list
- Dates and registration form for sales and service trainings

www.atmosafe.net

The Memmert expert platform AtmoSAFE.net contains application examples for our temperature control appliances in the fields of life science, medicine, automotive, electronics, pharmaceutics, food, material testing and industry. In addition to this, general topics concerning research and industry are dealt with.

Applications: Incubating and breeding, drying under vacuum, heat drying, degassing under vacuum, determination of water and dry content, material testing, sample storage, conditioning, sterilisation, climate testing, stability and storage tests.

Our tip

Please consider the Memmert customer information, which we regularly send exclusively to our trading partners. We inform you about campaigns, upcoming product launches, service offers and new application reports!

PERSONAL NOTES

		aa
		0/
		100
		1



HEATING AND DRYING OVENS

UNIVERSAL OVEN L

PASS-THROUGH OVEN UF TS

PARAFFIN OVEN UNpa

STERILISER S

VACUUM OVEN VO

BLANKET WARMER IFby

INCUBATORS

INCUBATOR

CO, INCUBATOR ICOmed

COMPRESSOR-COOLED INCUBATOR ICPeco/ICP

PELTIER-COOLED INCUBATOR IPP

COOLED STORAGE INCUBATOR IPS

CLIMATE CHAMBERS

CONSTANT CLIMATE CHAMBER HPP

HUMIDITY CHAMBER HCP

CLIMATE CHAMBER ICHeco/ICH

ENVIRONMENTAL TEST CHAMBER CTC/TTC

WATERBATHS / OILBATHS

WATERBATH W

DILBATH O





Memmert GmbH + Co. KG
P.O. Box 1720 | D-91107 Schwabach
Tel. +49 9122 925-0 | Fax +49 9122 14585
E-Mail: sales@memmert.com
facebook.com/memmert.family
instagram.com/memmert.family
The platform for experts: www.atmosafe.net